



XMD

Differential Pressure Transmitter for Process Industry with HART®-Communication

accuracy according to IEC 60770: 0.1 % FSO

Nominal pressure

from 75 mbar up to 20 bar

Output signals

2-wire: 4 ... 20 mA others on request

Special characteristics

- static over pressure 130 bar
- turn-down 1:10
- two chamber aluminium die cast case
- HART®-communication
- output signal: linear or square root extraction
- **IS-version** Ex ia = intrinsically safe version

Optional versions

- **IS-version** Ex d = flameproof enclosure
- with integrated display and operating module

The differential pressure transmitter XMD has been especially designed for the process industry and can be used for level measurement of closed, pressurized tanks, pump or filter controlling, etc.

Another attribute is the possibility to switch the output signal from linear to square root extraction by what the flow rate of the medium can be issued.

Preferred areas of use are



Oil and gas industry



Chemical and petrochemical industry



Energy Industry



Food and beverage



Paper Industry







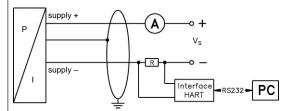


Tel: +49 (0) 92 35 / 98 11- 0 Fax: +49 (0) 92 35 / 98 11- 11

Pressure ranges							
Nominal pressure	[bar]	0.075	0.4	2	7	20	
Permissible static pressure	[bar]	130	130	130	130	130	

Output signal / Supply					
Standard	2-wire: 4 20 mA IS-intrinsically safe version with HART $^{\otimes}$ -communication / $V_S = 12 28 V_{DC}$				
Option	IS version flameproof enclosure $/$ VS = 13 28 V_{DC}				
Performance					
Clocking error	≤±0.2 % FSO				
Accuracy ¹	turn-down ≤ 5:1: $\leq \pm 0.1$ % FSO turn-down > 5:1: $\leq \pm [0.1 + 0.015 \text{ x turn-down}]$ % FSO with turn-down = nominal pressure range / adjusted range				
Permissible load	load during HART®-communication: $R_{min} = 250 \Omega$				
Supply	≤ 0.05 % FSO / 10 V				
Permissible load	\leq 0.05 % FSO / $k\Omega$				
Long term stability	≤ ± (0.1 x turn-down) % FSO / year at reference conditions				
Response time	300 msec – with electronic damping 0 sec				
Measuring rate	3.5/sec				
Adjustability	electronic damping: 0 100 sec offset: 0 90 % FSO turn-down of span: max. 10:1				
accuracy according to IEC 60770 – lin	nit point adjustment (non-linearity, hysteresis, repeatability)				
Thermal effects (Offset and Spa	n) / Permissible temperatures				
Thermal error	≤ ± (0.1 x turn-down) % FSO / 10 K in compensated range standard: -20 80 °C optional for device without display: -40 60 °C				
Permissible temperatures	without display: medium: -40 85 °C environment: -40 50 °C storage: -40 80 °C with display: medium: -40 85 °C environment: -20 50 °C storage: -30 80 °C				
Electrical protection					
Short-circuit protection	permanent				
Reverse polarity protection	no damage, but also no function				
Electromagnetic compatibility	emission and immunity according to EN 61326				
Mechanical stability					
Vibration	5 g RMS (25 2000 Hz) according to DIN EN 60068-2-6				
Shock	100 g / 1 msec according to DIN EN 60068-2-27				
Materials	100 g / 1 mood 2 2 m				
Pressure port	stainless steel 1.4401 (316)				
Housing	aluminium die cast, powder-coated				
Viewing glass	laminated safety glass				
Seals (media wetted)	FKM / EPDM				
Diaphragm Standard Option	stainless steel 1.4435 (316 L) Hastelloy® C-276 (2.4819)				
Media wetted parts	pressure port, seals, diaphragm				
Filling fluids	silicon oil				
Explosion protection					
Approval AX12-XMD	IBExU 05 ATEX 1106 X zone 1: II 2G Ex ia IIB T4 Gb / II 1D Ex ia IIIC T85 °C Da				
Safety technical maximum values for intrinsically safe version	$U_i = 28 \text{ V}, \ I_i = 93 \text{ mA}, \ P_i = 660 \text{ mW}, \ C_i = 0 \text{ nF}, \ L_i = 0 \mu\text{H}, \ C_{GND} = 27 \text{ nF}$				
Approval AX17-XMD	IBExU 12 ATEX 1045 X				
(flameproof enclosure)	zone 1: II 2G Ex d IIC T5 Gb				
Permissible temperatures for environment	in zone 1: -20 65 °C (intrinsically safe version); -20 70 °C (flameproof enclosure)				
Miscellaneous					
Display (optionally)	LC display, visible range 32.5 x 22.5 mm; 5-digit 7-segment main display, digit height 8 mm, range of indication ±9999; 8-digit 14-segment additional display, digit height 5 mm; 52-segment bargraph; accuracy 0.1% ± 1 digit				
Ingress protection	IP 67				
Installation position	any				
Weight	min. 3500 g				
Current consumption	approx. 21 mA				
Operational life	> 100 x 10 ⁶ cycles				
CE-conformity	EMC Directive: 2004/108/EC				

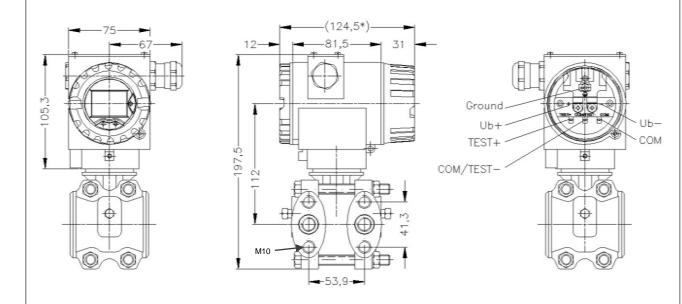
Connections	
Electrical connection	terminal clamps in clamping chamber with cable gland M20x1.5 (for cable-Ø 5 up to 14 mm)
Process connections	internal thread 1/4" - 18 NPT
Wiring diagram	



Pin configuration

Electrical connection	terminal clamps (clamp section 2.5 mm²)
Supply + (Vs+)	+
Supply – (Vs-)	-
Test +	TEST+
COM / Test -	COM/TEST-
COM	COM
Ground	<u>_</u>

Dimensions (in mm) 2



* without display and operating module marked dimensions decrease by 19 mm

² aluminium die cast case is horizontally rotatable as standard

HART[®] is a registered trade mark of HART Communication Foundation; Hastelloy[®] is a brand name of Haynes International Inc.

Windows[®] is a registered trade mark of Microsoft Corporation

Pressure Transmitter for Process Industry

XMP ci



Characteristics

- pressure ranges from 0.06 up to 20 bar
- ▶ turn-down 1:10
- two chamber aluminium die cast case or stainless steel field housing
- internal or flush mounted capacitive ceramic sensor
- ► HART®-communication (standard)
- ► IS-version (standard): Ex ia = intrinsically safe version
- accuracy according to IEC 60770:0.1 % FSO



XMP i



Characteristics

- pressure ranges for vacuum, gauge and absolute pressure from 0.4 up to 600 bar
- ▶ turn-down 1:10
- two chamber aluminium die cast case or stainless steel field housing
- internal or flush welded diaphragm
- ► HART®-communication (standard)
- ► IS-version (standard): Ex ia = intrinsically safe version
- accuracy according to IEC 60770:0.1 % FSO



Precision Pressure Transmitter for Food Industry, Pharmacy and Biotechnology

x|act ci



Characteristics

- pressure ranges from 0,06 up to 20 bar
- ▶ turn-down 1:10
- hygienic version
- flush mounted, capacitive ceramic sensor
- several process connections (inch thread, Clamp, etc.)
- with integrated display and operating module
- accuracy according to IEC 60770: 0.1 % FSO

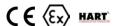


x|act i



Characteristics

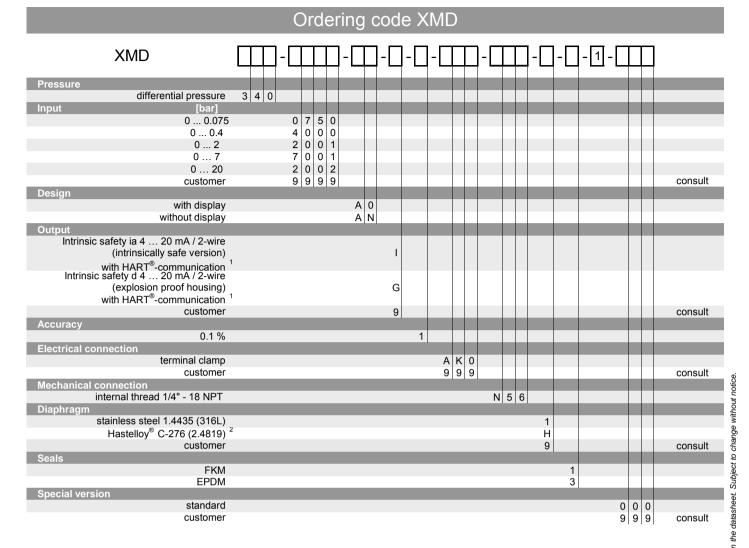
- pressure ranges from 0,4 up to 40 bar
- ▶ turn-down 1:10
- hygienic version
- ► flush welded diaphragm
- several process connections (G1" cone, Clamp, dairy pipe, etc.)
- with integrated display and operating module
- accuracy according to IEC 60770:0.1 % FSO



This data sheet contains product specification; properties are not guaranteed. Subject to change without notice

pressure measurement





 $^{^{\}rm 1}$ HART $^{\rm 8}$ is a registered trade mark of HART Communication Foundation

dokument contains product specification; properties are not guaranteed. Detailed information about options are defined in the datasheet. Subject to change without notice

 $^{^{\}rm 2}$ Hastelloy $^{\rm 8}$ is a brand name of Haynes International Inc.